

Flow Meters



Model B2800

Flow Monitor

- Microprocessor-based flow monitor and totalizer
- Use with Blancett® turbine flow meters as well as other flow meters with a frequency output
- Battery (1.5 VDC) and Loop-powered (4-20 mA) versions available
- Meter, Remote, Panel and Swivel mount versions available
- Hand-Held and Explosion-Proof models also available

1-800-235-1638 **www.blancett.com**





Introduction

The B2800 is a technologically advanced flow monitor designed to be comprehensive, user-friendly, flexible and cost efficient. This microprocessor-based display comes pre-calibrated by the factory when purchased with a Blancett turbine flow meter, or it can easily be configured in the field. The user may choose between the Simplified model which is programmed in seven simple steps and the Advanced model which provides additional programming options.

The B2800 is offered in six mounting configurations: meter, remote, swivel and hand-held, as well as a panel version and explosion-proof display allowing for flexible installation. The B2800, when paired with a rugged, reliable Blancett turbine flow meter, will provide dependable and accurate flow information for many years to come. The B2800 may also be used with almost any flow sensor that outputs a low-amplitude AC signal.

Features

- Displays rate and/or total
- Large 8 digit by 3/4" display for easy viewing (meter, remote and swivel mount plus hand-held versions)
- Battery-powered unit utilizes one "D" size 1.5 volt alkaline battery for up to 3-1/2 years of service
- Loop-powered, 4-20 mA version available
- User friendly front panel programming
- Ten point linearization (Advanced model only)
- NEMA 4X enclosure suitable for outdoor monitoring (meter, remote, and swivel mount versions)
- Intrinsically safe (meter, remote and swivel mount versions)
- Microprocessor-based, low power consumption
- Six mounting options: meter, remote, swivel, hand-held, panel or explosion-proof
- Simplified model displays in five selectable units of measure: GPM/gallons, LPM/liters, M3PD/cubic meters, BPD/barrels, or M3PH/cubic meters
- Advanced model offers thirteen selectable units of measure: gallons, oil barrels, liters, cubic meters, Mgal, MCF, MMCF, cubic ft, Mliters, acre ft, liquid barrels, lbs, or kgs
- Advanced model allows selection of time intervals for rate measurement in either day, hour, minute, or second
- Advanced model includes gas measurement with correction software for pressure and temperature



METER MOUNT VERSION

Operating Principle

The B2800 flow monitor accepts a low-level frequency input, such as the input from a Blancett turbine meter, to calculate flow rate and total. These calculations are then displayed in user selected units of measurement. All B2800 flow monitors come pre-calibrated from the factory if ordered with a Blancett flow meter. However, they can be easily reconfigured in the field. The B2800 is available in a battery-powered or loop-powered version. The battery version utilizes one "D" size, 1.5 volt alkaline battery that provides up to 3-1/2 years of service.

The loop-powered B2800 offers a 2-wire 4-20 mA output for electronic integration. The meter mount, remote, swivel and hand-held monitors are equipped with a large 8 digit by 3/4" numerical LCD making extended range viewing practical. The second 8 character by 3/8" alphanumeric display provides for selectable units viewing in run mode and prompts variables in programming mode. Additionally, the user can choose between displaying rate, total or alternating between both rate and total.

Specifications

LCD Display: Rate & total, fixed or toggle modes of operation

8 digit, 0.7 inches (18 mm) numeric (top line)

8 character, 0.35 inches (9 mm) alphanumeric (bottom line); resettable

LCD Display: Rate & total, fixed or toggle modes of operation

8 digit, 0.5 inches (13 mm) numeric (top line) (Panel Mount & Explosion-Proof Models only)

8 character, 0.25 inches (6.4 mm) alphanumeric (bottom line); resettable

Power:

1 "D" size 1.5 VDC alkaline battery included Battery

Less than 1 milliwatt (~3.5 years on 1 "D" battery)

4-20 mA, two-wire current loop Loop-Powered 25 mA maximum consumption

One pulse for each increment of the least **Pulse Output Signal:**

significant digit of totalizer

Pulse Type Opto-isolated open collector transistor

Max Voltage

Pulse Width (ON State) 20 ms/max pulse rate 20 Hz

Current (ON State) 0.9 V drop @ 5.0 mA or

0.7 V drop @ 0.1 mA

Inputs: Magnetic pickup Frequency Range 1 to 3500 Hz

Trigger Sensitivity 30 mV p-p

Over Voltage Protected 30 VDC Frequency

Measurement Accuracy:

+0.1%

Analog Output: (Loop-Powered Version)

4-20 mA

Operating Temperature:

-22 °F (-30 °C) to 158 °F (70 °C)

Humidity:

0-90% non-condensing

Enclosure Rating:

Meter, Remote and Swivel mount: NEMA/UL/CSA Type 4X (IP-66) Panel mount: NEMA 4 (front only)

Hand-Held: General Purpose Explosion-proof: NEMA 4X (IP-66) Mode Rate / Total Display And Indicator Programming Choices B2800 SERIES FLOW MONITORING SYSTEM Klancell Units Display And Programming Programming Choices Keys

Certifications:

CSA Intrinsically Safe: Class I, Division 1, Groups C & D (Meter, Remote & Swivel Mount) Class II, Division 1, Groups E, F & G

CE: (Meter, Remote & Swivel Mount) IEC 61326-1 CSA: (Panel Mount Only) Ordinary Area

CSA Hazardous Locations: (Explosion-Proof Model Only)

Class I, Division 1, Groups B, C & D

Class II, Groups E, F & G Class III, Type 4, T6 @ 70 C

Units of Measure (Rate/total):

GPM/gallons, LPM/liters, M3PD/ (Simplified Version - user selectable) cubic meters. BPD/barrels.

M3PH/cubic meters

Units of Measure (Total):

(Advanced Version - user selectable)

Gallons, Oil Barrels, Liters, Cubic Meters, MGal, Cubic Ft, MLiters, MCF, MMCF, Acre Ft, Liquid Barrels,

Lbs, Kas

Time Intervals (Rate):

(Advanced Version - user selectable)

Day, Hour, Minute, Second

Flow Monitor Part Numbering Information

B 2 8 X X X - XX Program Level A = Advanced S = Simplified **Power Option** B = BatteryMounting Style L = LoopM= Meter Mount

R = Remote Mount

S = Swivel Mount H = Hand-Held

P = Panel Mount X = Explosion-Proof

Units of Measure

AB = Gallons

ED = Barrels

HB = I iters

ID = Cubic Meters

CS = Customer Selectable*

*Note: Advanced B2800 monitors only. The default is gallons per minute.

B2800 Mounting Configurations

Meter Mount

- Monitor is assembled to the flow meter, creating a compact flow measurement system
- NEMA 4X (IP-66) enclosure
- 8 digit 0.7 inches (18 mm) numeric rate/total display
- 8 digit 0.35 inches (9 mm) alphanumeric display
- Fixed or toggle modes of operation for flow rate and total display

Remote Mount

- Ideal for installations where flow sensor is located in a challenging environment such as high temperature, excessive noise or inaccessible area
- NEMA 4X (IP-66) enclosure
- 8 digit 0.7 inches (18 mm) numeric (rate/total display; programming choices)
- 8 digit 0.35 inches (9 mm) alphanumeric display (run/programming mode)
- Mounting hardware included
- Fixed or toggle modes of operation for flow rate and total display
- Cable lengths from 10' (3 meters) up to 100' (30.5 meters) sold separately

Swivel Mount

- Capable of adjusting orientation up to 180 degrees
- Offers additional protection from the sun/elements
- Increased visibility in difficult viewing installations
- Remote swivel mount also available, consult factory for details
- NEMA 4X (IP-66) enclosure
- 8 digit 0.7 inches (18 mm) numeric display (rate/total display; programming choices)
- 8 digit 0.35 inches (9 mm) alphanumeric display (run/programming mode)
- Fixed or toggle modes of operation for flow rate and total display

Hand-Held

- Battery-powered
- Portable, includes handle, extendable cable and sensor dock
- On/Off switch for power conservation
- Magnetic pickup included with monitor
- 8 digit 0.7 inches (18 mm) numeric display (rate/total display; programming choices)
- 8 digit 0.35 inches (9 mm) alphanumeric display (run/programming mode)
- Fixed or toggle modes of operation for flow rate and total display
- General Purpose enclosure

Panel Mount

- NEMA 4 (front only)
- Designed to be mounted in 3.6" x 3.6" (91 x 91 mm) opening
- Fixed or toggle modes of operation for flow rate and total display
- 8 digit 0.5 inches (12.7 mm) numeric display (rate/total display; programming choices)
- 8 digit 0.25 inches (6.4 mm) alphanumeric display (run/programming mode)

Explosion-Proof

- Ideal for hazardous locations
- Rugged compact design
- 8 digit 0.5 inches (12.7 mm) numeric display (rate/total display; programming choices)
- 8 digit 0.25 inches (6.4 mm) alphanumeric display (run/programming mode)
- Fixed or toggle modes of operation for flow rate and total display
- NEMA 4X (IP-66) enclosure














Dimensions - Inches (mm)



4.00 (101.6)

7.00 (177.8)

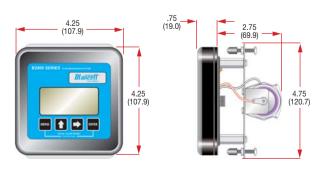
1.25 (31.8)

25 (6.4) DIA (4 HOLES)

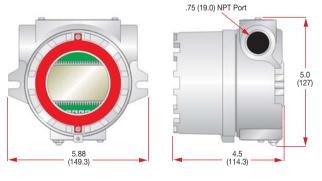
REMOTE MOUNT

4,00 (101.6) (146.0) (146.0) (177.8) (177.8) (177.8) (177.8)





SWIVEL MOUNT



PANEL MOUNT

EXPLOSION-PROOF

Related Blancett Products

Model 1100 In-Line Turbine Flow Meter

- Accuracy: ±1% of reading
- Repeatability: ±0.1%
- Flow ranges from 0.6-3 GPM to 500-5,000 GPM in line sizes from 1/2 to 10 inches (12.7 to 254 mm)
- Rugged 316 stainless steel construction
- NIST traceable calibration certificates available
- Manufactured in the USA



QuikSert™ In-Line Turbine Flow Meter

- Modified flow straighteners for enhanced fluid dynamics
- Body dimensions allow for installation in confined areas
- "Between the flange" design eliminates the need for mating flanges
- Flow ranges from 0.6-3 GPM to 500-5,000 GPM in line sizes from 1/2 to 10 inches (12.7 to 254 mm)
- NIST traceable calibration certificates available
- Optional installation kit available



3A Sanitary In-Line Turbine Flow Meter

- Meets 3A sanitary standard number 28-03 requirements
- Available in CIP/SIP and COP/SOP environments
- Accuracy: ±1% of reading
- Repeatability: ±0.1%
- Flow ranges from 0.6-3 GPM to 40-400 GPM
- Meter sizes 3/8 to 2 inches (9.5 to 50 mm)
- Connection sizes: 3/4, 1-1/2, and 2-1/2 inches





- 8635 Washington Avenue, Racine, WI 53406-3738 U.S.A.
- Toll Free: 800-235-1638 Tel: 262-639-6770 Fax: 262-639-2267
- **■** E-mail: info@blancett.com

© 2006 Blancett Printed in USA 5/06 Form No. 2800

Division of Racine Federated Inc.